# ARPA –New Hampshire's Discretionary Funds Feedback Survey Results

Detailed Data Summary

# Table of Contents

Executive Summary	3
Survey Results Data	4
Survey Basics	4
Organizations Represented	4
Top 10 Organizations Represented	4
Counties Represented	5
Local or Regional Early Childhood, Afterschool Collaborative/Coalition/Network Represented	5
Top 5 Collaboratives/Coalitions/Networks	6
Top Priorities	6
Top Priority Category	6
Top 5 Priorities	6
Top Priority per Category	7
Full List of Priorities	8
Addendum	9
Appendix	10
Copy of Stakeholder Survey	10

### **Executive Summary**

The New Hampshire (NH) Department of Health and Human Services (DHHS) Bureau of Child Development and Head Start Collaboration (BCDHSC) received a one-time investment of \$77 million under the American Rescue Plan Act (ARPA). The funds are divided into two distinct programs: Stabilization (\$47 million), which must be used to continue to stabilize the industry, and Discretionary (\$29 million), which is intended to rebuild the system stronger than it was pre-pandemic. The \$29 million in Discretionary funds must be committed by September 30, 2023 and must be spent by September 30, 2024. These funds also have an outcome based focus with the intent to build capacity, strengthen the workforce, create dependability for parents, match supply and demand, and improve quality. At this time guidance from the Administration for Children and Families Office of Child Care has not yet be released.

Between July 23, 2021 and August 31, 2021 NH DHHS BCDHSC conducted a survey in which stakeholders had the opportunity to provide input on the use of the ARPA Discretionary Funds (<u>Appendix</u>).

Almost 430 surveys were completed from over 56 organizations, entities, and individuals. The top organizations represented included licensed, non-profit, early child care center/program, and for profit. Of note 25 community service providers responded and 23 parents and/or guardians responded to the survey. All 10 New Hampshire counties were represented with Hillsborough County having the most respondents (101). Respondents also had the opportunity to identify what types of regional or local collaboratives, networks or coalitions they participated in. Only 34.22% (141) reported being a member of a regional or local collaborative, network or coalition. Of those who responded "yes" the top represented groups include State Early Learning Alliance (SELA) (16), Across NH (13), NH Association for the Education of Young Children (13), Child Care Aware NH (11), and Early Learning NH (10).

Within the survey respondents were asked to indicate which areas they saw as critical to building back child care stronger and meeting the goals of the ARPA Discretionary funding for NH. Areas were first broken into the following categories: workforce, providers, family and children, Head Start and Early Head Start, Regional Networks and Collaboration, and Business/Employers. Within those categories respondents identified if specific recommendations were a high priority, moderate priority, low priority or not a priority at this time. Based on the responses these are the top three recommendations stakeholders believe are the highest priority, all of which fall within the workforce category. The top priority was "explore wage and benefit increase options". The second priority was "explore recruit and retain incentives including bonuses, help with background check costs, etc." The third overall priority was "offer educational and professional development supports such as college and technical tuition, CDA, apprenticeships". As mentioned above there were 6 total categories included in the survey. These are the top priorities within each of the 6 categories: "explore wage and benefit increase options" (workforce), "provide grants and guidance for expansion/new programs in areas with low income and/low supply" (providers), "increase equity and access through tuition cost assistance" (families and children), "expand programming and opportunities with partnerships" (Head Start/Early Head Start), "leverage existing work and support work of 7 PDG networks" (Regional Networks and Collaboration), and "link business and child care through initiatives, grants and partnerships" (Businesses/Employers).

The next steps are to convene a small but diverse short-term committee to review the survey data and identify their final top 3 recommendations for the use of the ARPA Discretionary Funds.

# Survey Results Data

#### **Survey Basics**

- 428 Respondents
- Representation from a variety of individuals and types of organizations
- Statewide representation
- Variety of coalitions, networks, and collaboratives represented

#### Organizations Represented

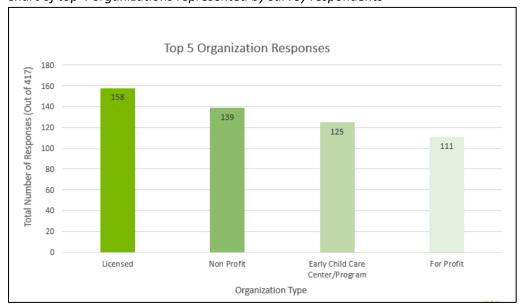
- Question: You represent (type of organization or individual, include all that apply. (For example, for-profit licensed early childhood child care center owner, parent with child in care or community service organization)
- 417 responses

#### Top 10 Organizations Represented

- 1. Licensed (158)
- 2. Non Profit (139)
- 3. Early Child Care Center/Program (125)
- 4. For Profit (111)
- 5. Child Care Center Owner (49)
- 6. Child Care Center Director (32)
- 7. Community Service including: community service organization, social services, resource & referral agency (25)
- 8. Parent/Grandparent (23)
- 9. Preschool (23)
- 10. Family Child Care/Day Care/Home (20)

Figure 1

Chart of top 4 organizations represented by survey respondents



#### Counties Represented

- Question: County you are primarily affiliated with (if statewide indicate with NH)
- 419 responses

Figure 2

Chart of counties represented by survey respondents

County	Total
Hillsborough	101
Rockingham	66
Merrimack	59
Statewide	46
Strafford	37
Grafton	28
Belknap	27
Cheshire	27
Sullivan	20
Coos	17
Carroll	13
*Out of 420 responses *Some respondents did ans	swer with multiple counties

# Local or Regional Early Childhood, Afterschool Collaborative/Coalition/Network Represented

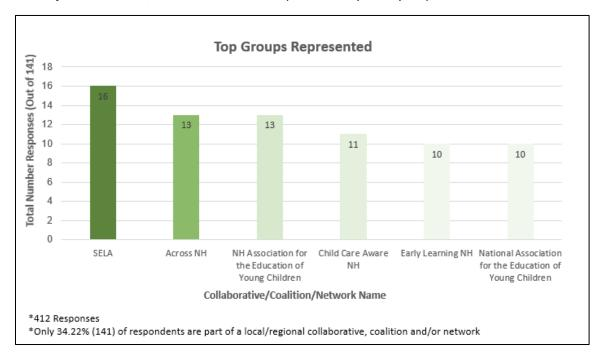
- Question: Are you currently a member of an local or regional early childhood, afterschool collaborative/coalition/network?
  - o 412 responses
    - 34.22% (141) said yes
    - 65.78% (271) said no
- Question: Coalition/Association name(s)
  - o 132 responses
  - o 2 responses were not calculated as the response was "no" to this question
  - 130 remaining responses that were used to identify top collaboratives/coalitions/networks

#### Top 5 Collaboratives/Coalitions/Networks

- 1. SELA (16)
- 2. (Tied) Across NH (13)
- 3. (Tied) NH Association for the Education of Young Children (13)
- 4. Child Care Aware NH (11)
- 5. (Tied) Early Learning NH (10)
- 6. (Tied) National Association for the Education of Young Children (10)

Figure 3

Chart of collaboratives/coalitions/networks represented by survey respondents



#### **Top Priorities**

- Question: Please indicate those areas that you see as critical to building back child care stronger and meeting the goals of the ARPA Discretionary funding for New Hampshire
- 428 responses

#### Top Priority Category

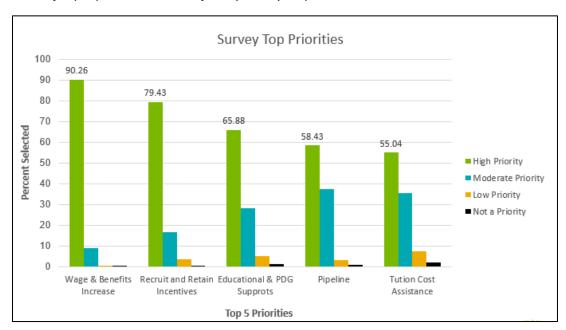
Workforce: Top 3 are workforce category; all 5 recommendations fall are in the top 10 priorities

#### **Top 5 Priorities**

- 1. Workforce: Explore wage and benefit increase options
  - o 90.26% (380) high priority
  - o 9.03% (38) moderate priority
  - o .48% (2) low priority
  - o .24% (1) not a priority at this time
- 2. Workforce: Explore **recruit and retain incentives** including bonuses, help with background check costs, etc.

- o 79.43% (336) high priority
- o 16.55% (70) moderate priority
- o 3.55% (15) low priority
- o .47% (2) not a priority at this time
- 3. Workforce: Offer **educational and professional development supports** such as college and technical tuition, cda, apprenticeships
  - o 65.88% (280) high priority
  - 28% (119) moderate priority
  - o 4.94% (21) low priority
  - o 1.18% (5) not a priority at this time
- 4. Workforce: Build pipeline for future staffing
  - o 58.43% (246) high priority
  - o 37.53% (158) moderate priority
  - 3.09% (13) low priority
  - o .95% (4) not a priority at this time
- 5. Family & children: Increase equity and access through tuition cost assistance
  - o 55.04% (235) high priority
  - o 35.60% (152) moderate priority
  - o 7.49% (32) low priority
  - o 1.87% (8) not a priority at this time

**Figure 4**Chart of top 5 priorities as identified by survey respondents



#### Top Priority per Category

- Workforce: Explore wage and benefit increase options
- Providers: Provide grants and guidance for expansion/new programs in areas with low income and/low

- Family & Children: Increase equity and access through tuition cost assistance
- Head Start & Early Head Start (1): Expand programming and opportunities with partnerships
- Regional (1): Leverage existing work and support work of 7 PDG networks
- Business/Employers (1): Link business and child care through initiatives, grants and partnerships

#### Full List of Priorities

#### Table 1

Full list of priorities in the order of highest priority (1) and lowest priority (18) using aggregate data from all respondents (n=428). Ranks in **red** indicate a difference of +/- 4 in the rank compared to the family respondent subgroup.

Rank	Category	Specific		
1	Workforce	Explore wage and benefit increase options		
2	Workforce	Explore recruitment and retention incentives, including bonuses, help with background check costs, etc.		
3	Workforce	Offer educational and professional development supports such as college and technical college tuition, Child Development Associate (CDA), apprenticeships		
4	Workforce	Build pipeline for future staffing		
5	Families and children	Increase equity and access through tuition cost assistance		
6	Families and children	Expand program quality		
7	Providers	Provide grants and guidance for expansion/new programs in areas with low income and/low supply		
8	Workforce	Launch public awareness campaign on career options		
9	Providers	Explore leveraged partnership opportunities for building and program upgrades, expansion, repairs, renovation and new construction		
10	Families and children	Increase equity and access through increased supply		
11	Families and children	Offer social/emotional support programs		
12	Business/Employer	Link business and child care through initiatives, grants and partnerships		
13	Families and children	Launch public awareness campaign on available assistance for tuition, food, etc. (DHHS ADDED: and create PA/marketing materials templates that programs can customize and use on an ongoing basis)		
14	Providers	Provide grants and guidance for family child care start-up		
15	Providers	Foster "back office" services (payroll, payables, receivables, taxes) for home based and small size centers		
16	Head Start/Early Head Start	Expand programming and opportunities with partnerships		
17	Families and children	Support more non-traditional hours in child care		
18	Regional networks and collaboration	Leverage existing work and support work of 7 regional early childhood networks		

# Addendum

Additional data analysis has been completed to understand how family survey respondents prioritized recommendations. Below are the aggregate survey responses specifically from parents and grandparents who self-identified (question 1 of survey). This subgroup accounts for 23 (5.4%) of the 428 respondents.

#### Table 2

Full list of priorities in the order of highest priority (1) and lowest priority (18) using aggregate data from respondents who identified as parent or grandparent in question 1 of survey (n=23). Ranks in **red** indicate a difference of +/- 4 in the rank compared to the full survey sample.

Rank	Category	Specific		
1	Workforce	Explore wage and benefit increase options		
2	Workforce	Offer educational and professional development supports such as college and technical college tuition, Child Development Associate (CDA), apprenticeships		
3	Workforce	Explore recruitment and retention incentives, including bonuses, help with background check costs, etc.		
4	Families and children	Expand program quality		
5	Families and children	Offer social/emotional support programs		
6	Providers	Provide grants and guidance for expansion/new programs in areas with low income and/low supply		
7	Families and children	Increase equity and access through tuition cost assistance		
8	Families and children	Increase equity and access through increased supply		
9	Head Start/Early Head Start	Expand programming and opportunities with partnerships		
10	Workforce	Build pipeline for future staffing		
11	Workforce	Launch public awareness campaign on career options		
12	Business/Employer	Link business and child care through initiatives, grants and partnerships		
13	Providers	Explore leveraged partnership opportunities for building and program upgrades, expansion, repairs, renovation and new construction		
14	Families and children	Support more non-traditional hours in child care		
15	Families and children	Launch public awareness campaign on available assistance for tuition, food, etc. (DHHS ADDED: and create PA/marketing materials templates that programs can customize and use on an ongoing basis)		
16	Providers	Foster "back office" services (payroll, payables, receivables, taxes) for home based and small size centers		
17	Regional networks and collaboration	Leverage existing work and support work of 7 regional early childhood networks		
18	Providers	Provide grants and guidance for family child care start-up		

# **Appendix**

#### Copy of Stakeholder Survey

An invitation to share your thoughts on utilization of ARPA Discretionary Funds for Child Care Through the Administration for Children and Families (ACF), Office of Child Care (OCC), NH will receive approximately \$29,000,000 American Rescue Plan Act Discretionary Funds. The purpose of these funds is to build child care back stronger by using this opportunity to:

- expand access to high-quality child care and move toward a more equitable child care system;
- further support a system that meets the developmental needs of children; provide parents with
- true choice and equal access to child care services that best suits their family's needs;
   appropriately compensate an essential and skilled workforce; facilitate a robust and more
- equitable high-quality child care systems for America's families.

•

NH has until September 30, 2024 to use the funds. The use does not have to be COVID related, which is different than the previous funding for child care in the NH Child Care Recovery and Stabilization Program (CCRSP), COVID-19 Child Care Assistance Supplement Program (CCCAS), CRRSA

Coronavirus Response and Relief Supplemental Appropriations Act (CRRSA), and the current Child Care Achieving Stabilization Grant Program (CCASP). We are interested in how you think we should prioritize the funding in an effort to strengthen the child care industry in NH.

Please watch the NH Connections website at https://www.nh-connections.org/covid-19/financialresources/ for more information and other ways to provide feedback. In addition, we will host an informational webinar when more details become available.

1.	$You\ represent\ (type\ of\ organization\ or\ individual,\ include\ all\ that\ apply\ .\ (For\ example,\ for-profit individual)\ apply\ .\ (For\ $
	licensed early childhood child care center owner, parent with child in care or community service
	organization),
2.	County you are primarily affiliated with (if statewide indicate with NH)

3. Are you currently a member of an local or regional early childhood, afterschool collaborative/coalition/network?

Coalition/Association	name(s)		

4. Please indicate those areas that you see as critical to building back child care stronger and meeting the goals of the ARPA Discretionary funding for New Hampshire

	High priority	Moderate priority	Low priority	Not a priority at this time
<b>Workforce</b> explore recruit and retain incentives including bonuses, help with background check costs, etc.	0	0	0	0
Workforce launch public awareness campaign on career options	$\circ$	$\circ$	$\bigcirc$	$\circ$
Workforce offer educational and professional development supports such as college and technical tuition, cda, apprenticeships	0			
<b>Workforce</b> build pipeline for future staffing	$\bigcirc$	$\circ$	$\bigcirc$	$\bigcirc$
Workforce explore wage and benefit increase options	0	0	0	0
<b>Families and children</b> offer social/emotional support programs	0	$\circ$	$\circ$	$\circ$
Families and children increase equity and access through increased supply	0	0	0	0
Families and children increase equity and access through tuition cost assistance	$\circ$			
Families and children support more non-traditional hours in child care	0	0	0	0
Families and children expand program quality	$\bigcirc$	$\bigcirc$	$\circ$	$\circ$
Families and children launch public awareness campaign on available assistance for tuition, food, etc.	0			
<b>Providers</b> provide grants and guidance for family child care start-up	$\circ$	$\circ$	$\circ$	$\circ$
Providers provide grants and guidance for expansion/new programs in areas with low income and/low supply	0		0	0

	High priority	Moderate priority	Low priority Not	a priority at this time	
Providers explore leveraged partner renovation and new construction	rship opportunities for bu	ilding and program upgrades,	O O expansion,	repairs,	
Providers foster "back office" services (payroll, payables, receivables, taxes) for home based and small size centers	0		0	0	
Businesses/Employers link business and child care through initiatives, grants and partnerships	$\circ$				
Head Start/Early Start expand programming and opportunities with partnerships	0			0	
Regional Networks and Collaboration leverage existing work and support work of 7 PDG networks	0	0			
the planning process for eccp@dhhs.nh.gov  6. Optional Contact Information					
complete this section:					
Affiliation					
City/Town					
Your Name					
Contact E-mail					
E-mail Confirmation					
Contact Phone Number					
7. I would like to be contacted to discuss my input further					